

## PREVEST DENPRO LIMITED

"The Future of Dentistry"

EARNINGS PRESENTATION: Q3 FY22

www.prevestdenpro.com

### **PREVEST AT A GLANCE**

With over 21 years of experience in development and manufacture of innovative materials for dental professionals, Prevest DenPro Limited is one of the India's leading manufacturer of dental materials serving the global dental market with a wide range of high quality dental materials used for diagnosis, prevention and treatment of dental conditions as well as improving the aesthetics of human smile.

The Company manufactures over 100 dental products which finds application in endodontics, prosthodontics, orthodontics, periodontics, restorative dentistry, aesethetic dentistry and for fabrication of prosthesis in dental laboratories which are trusted by dental professionals in more than 80 countries worldwide.

The Company is one of the world's leading dental manufacturers owing to continuous investment in research & development and an ever-expanding product line. (Source: Dental Materials Market Report by Reports and Data, Apr.'21)



## **PRODUCT PORTFOLIO**

| n |  |
|---|--|
| 5 |  |

| Product Categories                   | No. of products | Product Usage   |  |
|--------------------------------------|-----------------|---|--|
| Endodontics Materials                | +25             | Root canal treatment  |  |
| Cements & Liners                     | +16             | Luting and restorative applications                                       |  |
| Composites                           | +8              | Dental restoration and filling  |  |
| Orthodontics Materials               | +2              | Used for Orthodontic applcations  |  |
| Finishing & Polishing                | +5              | Polishing & oral Prophylaxis  |  |
| Auxiliaries                          | +6              | Support in various dental procedures                                      |  |
| Impression Materials                 | +6              | Recording dental impressions  |  |
| Tooth Whitening                      | +4              | Whitening of discolored teeth   |  |
| Haemostatic Materials                | +2              | Controls haemostasis during dental procedures                             |  |
| Temporary Materials                  | +5              | Temporary restoration and fillings  |  |
| Lab Materials                        | +8              | Used in the dental laboratory in the fabrication of artificial prosthesis |  |
| Adhesives, Bonding Agents & Etchants | +8              | Bonding agents and etching materials used as adhesive in dentistry        |  |

### WIDE RANGE OF OVER +100 PRODUCTS











Zical















## STATE OF THE ART MANUFACTURING FACILITY

The entire products are developed, manufactured and assembled in-house at Company's Manufacturing unit located at EPIP Kartholi, Samba, near Jammu, J&K, sprawling in an area of 45,000 sq. ft.







Training Centre for marketing team, distributors and dental professionals

| Particulars                 | F.Y. 2019-20 | F.Y. 2020-21 |
|-----------------------------|--------------|--------------|
| Installed capacity (in mt)  | 150          | 150          |
| Actual Production (in mt)   | 125          | 119          |
| Capacity Utilization (in %) | 83.33%       | 79.33%*      |

## **DIVERSIFICATION IN NEW PRODUCT SEGMENTS**

### FORTHCOMING PRODUCTS



Bio-materials (Bone grafting materials and membranes)



Sanitizers and disinfectants

Mor Mor

Mouth washes and Mouth rinses



Medicated ointments, gels and creams for dental treatment

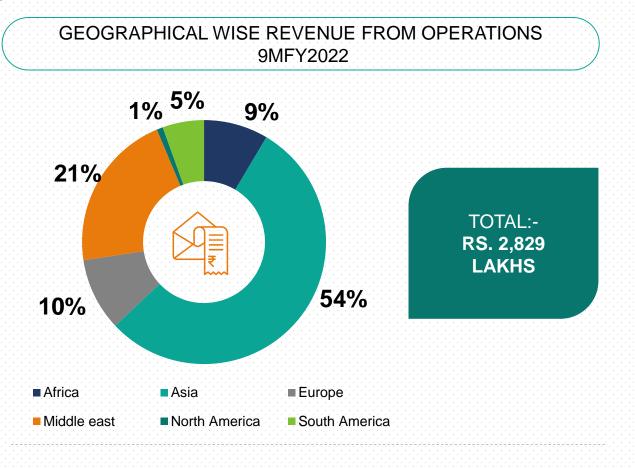
### New Facility under construction for manufacturing new range of products



### TOTAL CAPITAL INVESTMENT: Rs 25+ CRORES

- The Company seek to capitalize on the growth opportunities in the hygiene, oral care, oral hygiene and bio-materials segment based on its well positioned operations and leveraging on the existing network of dealers & agents and being led by an experienced management team.
- It is setting up another manufacturing facility covering over 16,000 sq. ft. area (adjacent to existing unit) for manufacturing new line of products that will include hygiene products (sanitizers and disinfectants), oral hygiene products (mouth washes and mouth rinses), oral care products(medicated ointments, gels and creams for dental treatment) and bio-materials (bone grafting materials and membranes).
- The proposed facility will be well-equipped with latest machineries and is proposed to be commissioned by the end of Q1FY23.

## **GLOBAL PRODUCT REACH**



- Ready to enter in the Markets of USA and Canada in F.Y. 2022-23
- Obtained USFDA Approval for five products and expected to receive for few more products.
- > Obtained MDSAP Certification, which is essential to enter in the Markets of Canada, Brazil and Australia.

DIGITAL MARKET PLATFORMS





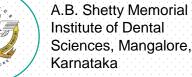


## STRATEGIC TIE-UPS AND QUALITY ACCREDATIONS

The Company has entered into collaboration with the following reputed dental universities & institutions for exchange of technical knowledge and conducting training & research on dental materials.



Terna Dental College & Hospital, Mumbai



Memorial Dental Mangalore, Army College of Dental Sciences, Secunderabad, Telangana

R.S.M.N. N. Sattha College of Pharmacy, Ahmednagar, Maharashtra



J.M.F.'s A.C.P.M. Dental College, Dhule, Maharashtra



The Company has entered Licence agreement with Sree Chitra Tirunal Institute for Medical Sciences & Technology, Kerala for obtaining the know-how and rights to enable us to manufacture bioactive bone cement based on calcium sulfate.

### **QUALITY ACCREDITATIONS**

With a focus on product quality, the company has successfully implemented a very effective quality management system which has been approved by TUV SUD, Germany. With the strong quality management system, all production processes are subjected to stringent monitoring and intensive testing thus ensuring consistent quality and safety of our products. As a result of implementation of strong quality management system, Prevest DenPro has been certified with ISO 13485-2016 and EC Certificate.



Conformity with European Standards



Conformity with ISO



Certified by Breakthrough Management Quality Registrar (BMQR) for Good Manufacturing Practices

## **COMPETITIVE STRENGTHS**



Well - established sales network in over 75 Countries

With consistent marketing efforts over the years, the Company has been able to make its product reach to over 80 countries with network of 53 national dealers and 91 overseas agents



B2B and B2C Sales Model

Along with B2B Sales (i.e. sales to dealers and agents), the Company is connecting directly with consumers through its own online portal (prevestdirect.com) as well as third party portal (Amazon)



Comprehensive Product Portfolio

In the last two decades of operations, the Company has been successful in establishing a comprehensive portfolio of over 100 dental products covering endodontics, orthodontics, composites, impression materials, finishing & polishing materials, auxiliaries' materials, hemostatic materials, temporary materials, lab materials, adhesives, cement & liners and tooth whitening.



Research Collaboration with prominent academic institutes

The Company has entered into collaboration with five reputed dental universities & institutions of India for exchange of technical knowledge and conducting training & research on dental materials.



Strong Advisory Board & Management

The promoters of the company has a combined experience of over 40 years in dental industry backed up with strong management team. It also has an advisory board of affluent dental professionals coming from varied backgrounds.

### **EXPERIENCED MANAGEMENT AND STRONG ADVISORY BOARD**

### **Board of Directors**



**Atul Modi** 

(Chairman and MD) Experience: 44 years Qualification: BE (Mechanical)



Namrata Modi

(Whole Time Director and CFO) Experience: 22 years Qualification: MBA (Entrepreneurship)



### Dr. Sai Kalyan Surapaneni

**(Director)** Experience: 18 years Qualification: MDS, MS, PhD (Dentistry)



Niharika Modi

(Non Executive Director) Experience: 14 years Qualification: B. Tech (Computer Science & Engineering)



Dr. Sudeep Haralakatte Murthy

(Independent Director) Experience: 8 years Qualification: MDS



Dr. Nikhil Shrikant Bobade

(Independent Director) Experience: 9 years Qualification: MDS

## **ADVISORY BOARD**

The company has constituted an advisory board comprising of industry recognized and esteemed dental professionals, scientists and researchers to augment the knowledge, understanding and strategic thinking of the Board members and Management team as well as to provide expert insights in the Dental market including latest trends and innovation occurring in the dental materials market.

Dr. Shishir Singh

(MDS, PhD)

Professor, Terna Dental College,

Navi Mumbai



**Dr. Carolyn Primus** 

(BS, MS, PhD), USA A renowned scientist, inventor, educationist and author



Dr. KV Ramana Reddy

(MDS, FDSRCS (England), FDSRCSI (Ireland)) Principal, Army College of Dental Science, Hyderabad



**Prof. Francesco Inchingolo** 

(MD,DMD, O.M.F.S, M.P.H), Italy Professor in Dentistry, University of Bari "Aldo Moro", Italy



Prof. Dr. Mithra N. Hegde

(MDS, PhD) Vice Principal, A.B Shetty Memorial Institute of Dental Sciences, Mangalore



Dr. Vishal V. Pande

**(M. Pharma, PhD)** Principal, N. N. Sattha College of Pharmacy, Ahmednagar



Prof. Dr. Alka Beotra

(MSc PhD) Director Qatar Analytics and BioResearch Laboratory

## **OPERATIONAL STRATEGIES**

### Limiting competition with patenting

The Company has filed patent application for two of its innovative products and further aims to secure patent rights for more products in the forthcoming years.

### Enter into high growth markets The Company is all set to mark footprints in the markets of USA, Canada and Brazil. The Company has obtained USFDA approval for five dental products and MDSAP certification. **Diversification into new** product segments ÷ The Company is on verge to diversify into manufacturing of new line of products that will include hygiene products (sanitizers and disinfectants), oral hygiene products (mouth washes and mouth rinses), oral care products(medicated ointments, gels and creams

### Development of R&D Centre

The Company intends to strengthen its R&D capabilities by setting up a state-of-the-art research & development center for the development of high tech innovative value added dental materials to meet the growing needs of dentistry. The R&D center will be fully operational in F.Y.2022-23

### Focus on Brand Awareness

The Company has recently setup its regional office in Gurugram, Haryana for marketing in North India. Further, it intends to undertake appropriate marketing initiatives in order to increase its viability and market share as well as to create brand awareness of its dental products.

for dental treatment) and bio-materials (bone

grafting materials and membranes) and

manufacturing facility will be fully operational in

F.Y. 2022-23









Sushruta Award for 'Make in India' Best Dental Manufacturer by Indian Dental Association (IDA)



'Best Enterprise' Award in the field of manufacture of dental materials, India by the Socrates Committee, Oxford, UK





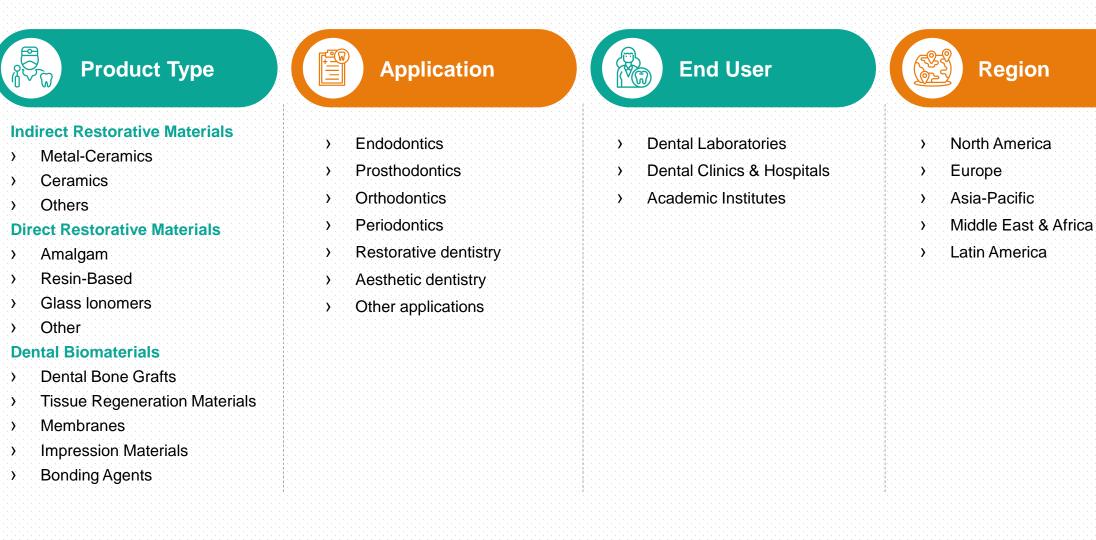
# INDUSTRY

# SCENARIO

14 www.prevestdenpro.com



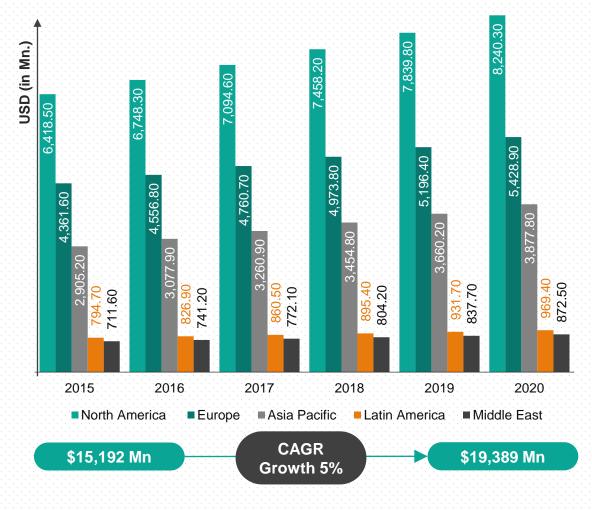
## **GLOBAL DENTAL MATERIAL MARKET : SEGMENTATION ANALYSIS**



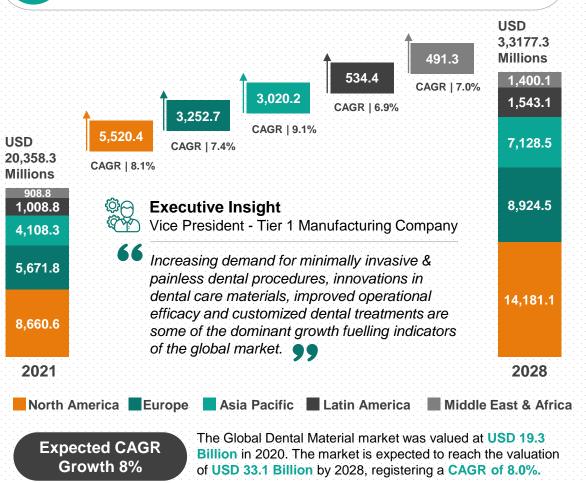
## **GLOBAL DENTAL MATERIALS MARKET**



### GLOBAL DENTAL MATERIALS MARKET - REVENUE (REGION-WISE), 2015-2020



### **DENTAL MATERIALS MARKET - FORECAST**



Source: "Dental Materials Market" Report dated April 26, 2021, prepared by Reports and Data

## **KEY GROWTH DRIVERS IN DENTAL INDUSTRY**

| Rising Dental Disorders<br>Among People           | The major factors favoring the dental market growth are increasing number of patients, with the dental caries, and periodontal diseases, which is boosting the demand for the dental materials. According to the study of the Global Burden of Disease Study, in 2017, around 3.5 billion people had dental caries.                 |
|---|---|
| Growing Dental Tourism in<br>Developing Countries | The costs of the dental treatments have increased in the developed nations, including the US, and Canada, and thus several people are moving for the dental treatment in developing countries such as India   |
| Increasing Demand for<br>Cosmetic Dentistry       | The change in the lifestyle and rise in the disposable income has led to the rise in the demand for the cosmetic dentistry. The average citizen of the US spends around USD 600 to 1,000 USD for the whitening of the teeth.  |
| Rising Elderly Population                         | The rise in the elderly population, has also led to the rise in the demand for the dental treatment, owing to the rise in the prevalence of the cavities.   |
| Rising Healthcare<br>Expenditure                  | According to the World Bank estimates, global healthcare expenditure has witnessed remarkable growth.<br>Increased healthcare spending is boosting the human resource efficiency, resulting in a positive contribution to<br>economic development.  |
| Favorable Government<br>Initiatives               | Various government initiatives have been carried out in the UK to improve oral healthcare in the region. For instance, NHS England has launched a Smile4Life initiative. This program of dental practice-based initiatives goals to reduce oral health inequalities and improve oral health in pediatric (below five years of age). |

Source: "Dental Materials Market" Report dated April 26, 2021, prepared by Reports and Data

### **OUTLOOK OF INDIA: DENTAL INDUSTRY**

U<u>; C)</u>I

∩ଫ

GROWTH IN DENTAL TOURISM - India is able to spur its growth momentum in dental tourism with the implementation of advanced technology to perform procedures like implant surgery, cosmetic dentistry, orthodontics and paediatric dentistry ensuring high quality standards in a cost-effective manner and Affordable dental care along with good quality of skilled dentists and treatment in India attract tourists to India for their treatment.

¢

VAST MARKET - With over 5000 dental laboratories and over 297 dental institutes, the Indian Dental Market is vast indeed. Market trends predict that India is all set to become the single largest country for dental products and materials.

2nd HIGHEST DENTISTS - With over 3 lakh dentists, India has the second highest number of dentists in the world. The current dentist to population ratio in urban area stands at 1:9000 and in rural areas at 1:200000

ORAL CANCER CAPITAL - India is called as the "oral cancer capital" of the world attributed to its high intake of both smoked and smokeless tobacco products, strongly associated with oral neoplasm **DENTAL TREATMENT COST** - In several countries, the dental treatment cost remains expensive, wherein some critical treatment and surgeries are not even covered under a particular dental insurance. This in turn leads to individuals having to pay large amounts for their dental procedures. For instance, a dental implant in the US costs around US\$3,000 to US\$4,000 which is Rs. 2,15,581 to Rs. 2,87,442. The same dental implant in India on an average cost US\$ 556 or Rs. 40,000.

**EXPECTED GROWTH** - As of March 2019, independent studies show that the dental market in India is expected to grow at an unprecedented rate of 20-30% Y-O-Y (year on year,) with investment groups building multispecialty hospitals offering general dentistry and specialist treatments.

GLOBAL V/S ASIAN MARKETS - The global dental market has grown at the CAGR of 5% over the last five years with the Asian and Indian markets showing the growth of 10% and 6.3% respectively.

Source: "Dental Materials Market" Report dated April 26, 2021, prepared by Reports and Data



# **OVERVIEW**

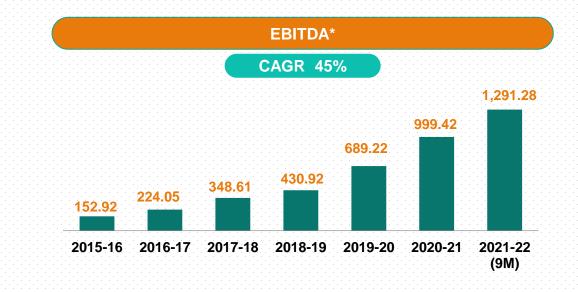


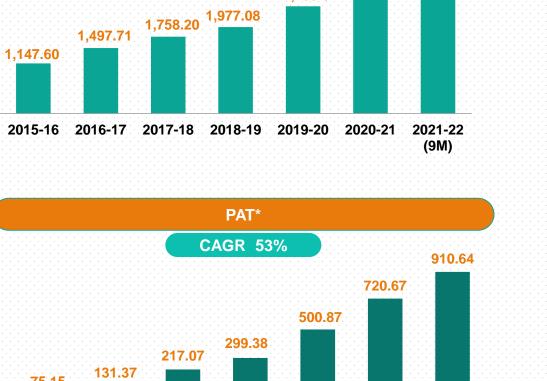
r company



## **EXPONENTIAL GROWTH IN REVENUE AND PROFITABILITY**

2,951.35 2,954.18

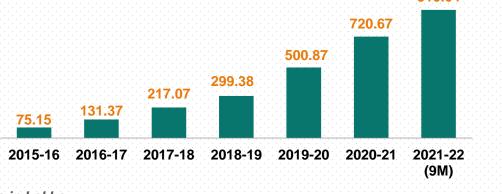




2,455.97

**TOTAL REVENUE\*** 

CAGR 18.5%

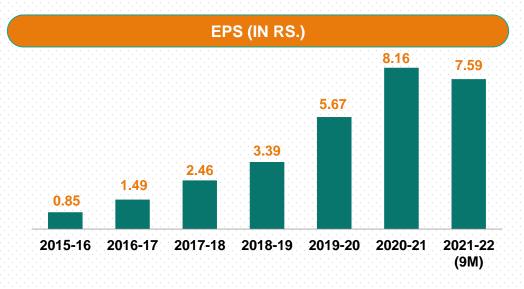




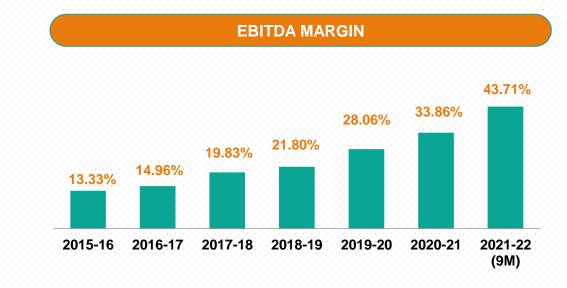
20

Figures based on restated and audited financial statements ; CAGR relates to FY 17 to FY 21

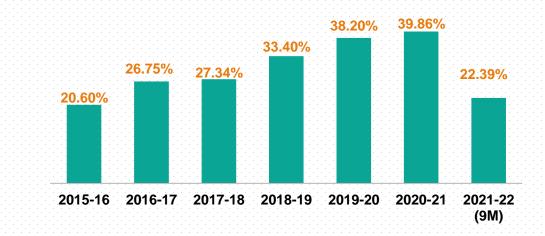
www.prevestdenpro.com

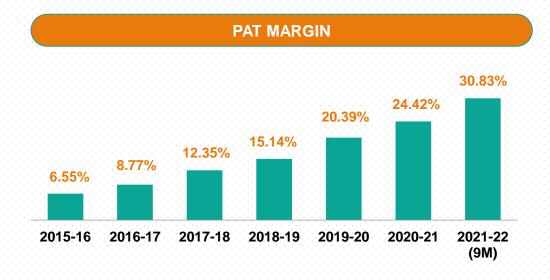


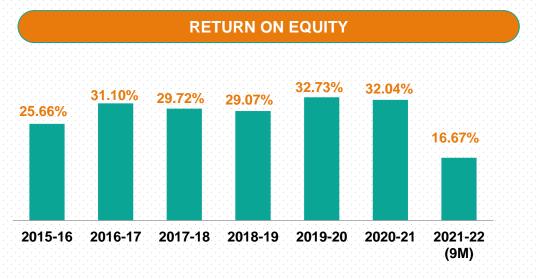
### **KEY RATIOS: ON A CONTINUOUS FINANCIAL GROWTH**







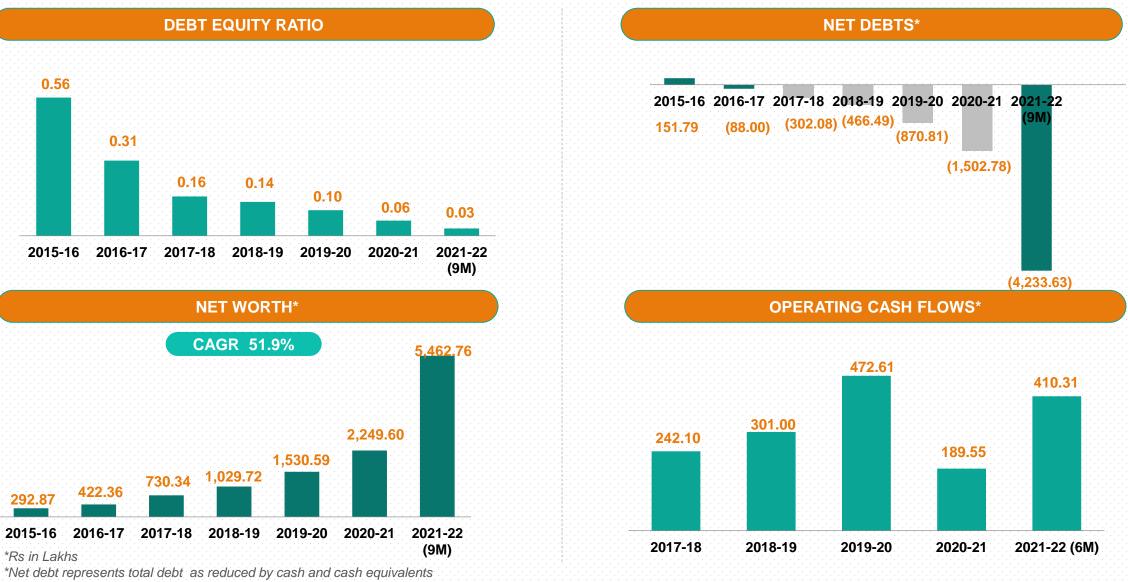




Figures based on restated and audited financial statements

21

### **IMMENSE VALUE CREATION WITH NEGLIGIBLE DEBT**



Figures based on restated and audited financial statements, CAGR based on FY17 to FY21

### STATEMENT OF PROFIT & LOSS

(Rs. in lakhs)

| PARTICULARS   | Q3 FY 2022 | 9M FY 2022 | H1 FY 2022 | FY 2021  |
|---|------------|------------|------------|----------|
| Revenue from operations   | 1,112.23   | 2,829.19   | 1,716.95   | 2,847.60 |
| Other Income  | 66.52      | 124.99     | 58.47      | 103.74   |
| Total Revenue   | 1,178.76   | 2,954.18   | 1,775.42   | 2,951.35 |
| Cost of Material Consumed   | 252.35     | 727.94     | 475.59     | 798.45   |
| Changes in inventories of finished goods, work-in-<br>progress and Stock-in-Trade | 27.65      | -4.86      | -32.5      | -9.07    |
| Gross Profit  | 898.75     | 2,231.11   | 1,332.33   | 2,161.97 |
| Employee Benefit Expenses   | 156.67     | 423.23     | 266.56     | 478.11   |
| Other Expenses  | 215.58     | 516.58     | 301        | 684.43   |
| EBITDA  | 526.51     | 1,291.29   | 764.77     | 999.42   |
| Finance Cost  | 1.85       | 10.42      | 8.57       | 18.71    |
| Depreciation and Amortisation Expenses  | 12.69      | 37.18      | 24.49      | 47.19    |
| Profit Before Taxes   | 511.97     | 1,243.69   | 731.71     | 933.52   |
| Current tax (including deferred tax)  | 137.59     | 330.92     | 193.34     | 212.86   |
| Earlier Year Tax  | (0.97)     | 2.12       | 3.08       |          |
| Profit After Taxes  | 375.35     | 910.64     | 535.31     | 720.67   |



### **BALANCE SHEET - ASSETS**

(Rs. in lakhs)

| ASSETS                        | as on Dec 31, 2021 | September 30, 2021 | March 31, 2021 (Audited) |
|-------------------------------|--------------------|--------------------|--------------------------|
| Non-Current Assets            |                    |                    |                          |
| Tangible Assets               | 577.99             | 552.75             | 536.23                   |
| Other Non Current Assets      | 334.13             | 237.33             | 171.13                   |
| Total                         | 912.12             | 790.08             | 707.35                   |
| Current Assets                |                    |                    |                          |
| Inventories                   | 267.22             | 231.09             | 127.32                   |
| Trade receivables             | 354.35             | 251.98             | 374.76                   |
| Cash and Cash Equivalents     | 4,371.79           | 4,254.92           | 1,642.17                 |
| Short-Term Loans And Advances | 204.52             | 131.21             | 69.05                    |
| Current Investment            | 64.30              | 56.80              | 43.80                    |
| Other Current Assets          | 159.44             | 142.18             | 103.21                   |
| Total                         | 5,421.62           | 5,068.19           | 2,360.30                 |
| Grand Total                   | 6,333.75           | 5,858.27           | 3,067.66                 |



## **BALANCE SHEET – LIABILITIES**

(Rs. in lakhs)

| LIABILITY                      | as on Dec 31, 2021 | September 30, 2021 | March 31, 2021 (Audited |
|--------------------------------|--------------------|--------------------|-------------------------|
| Shareholders' funds            |                    |                    |                         |
| Equity Share Capital           | 1,200.30           | 1,200.30           | 28.50                   |
| Reserves and Surplus           | 4,262.46           | 3,875.98           | 2,221.10                |
| Total                          | 5,462.76           | 5,076.28           | 2,249.60                |
| Non-Current Liabilities        |                    |                    |                         |
| Long Term Borrowings           | 138.17             | 140.90             | 139.39                  |
| Long Term provisions           |                    |                    |                         |
| Deferred Tax Liabilities (Net) | 27.21              | 25.26              | 24.03                   |
| Total                          | 165.38             | 166.16             | 163.42                  |
| Current Liabilities            |                    |                    |                         |
| Trade Payables                 | 327.79             | 305.91             | 390.65                  |
| Other Current liabilities      | 284.95             | 233.95             | 193.66                  |
| Short Term provisions          | 92.87              | 75.98              | 70.33                   |
| Total                          | 705.60             | 615.84             | 654.64                  |
| Grand Total                    | 6,333.74           | 5,858.27           | 3,067.66                |



### DISCLAIMER

This presentation or any other documentation or information (or any part thereof) delivered or supplied should not be deemed to constitute prospectus or placement memorandum or an offer to acquire any securities. No representation or warranty, express or implied is made as to, and no reliance should be placed on, the fairness, accuracy, completeness or correctness of such information or opinions contained herein. The information contained in this presentation is only current as of its date. This presentation contains statements that contain "forward looking statements" including, but without limitation, statements relating to the implementation of strategic initiatives, and other statements relating Prevest Denpro Limited future business developments and economic performance. While these forward looking statements indicate our assessment and future expectations concerning the development of our business, a number of risks, uncertainties and other unknown factors could cause actual developments and regulatory trends, movements in currency exchange and interest rates, competitive pressures, technological developments, changes in the financial conditions of third parties dealing with us, legislative developments, and other key factors that could affect our business and financial performance. We undertakes no obligation to publicly revise any forward looking statements to reflect future / likely events or circumstances. This presentation cannot be copied and disseminated in any manner. No person is authorized to give any information or to make any representation not contained in and not consistent with this presentation and, if given or made, such information or representation must not be relied upon as having been authorized by or on behalf of Prevest.



### **Prevest Denpro Limited**

EPIP Kartholi, Bari Brahmana, Samba, 181133, Jammu & Kashmir, India

Email: info@prevestdenpro.com

Website: www.prevestdenpro.com

Tel No.: 1923-222774

